

# **56 ACRES DIVISIBLE, PUBLICLY-OWNED** 2100 SECTION ROAD | CINCINNATI, OHIO 45237







# 56-Acre, Development-Ready Site in the Heart of Hamilton County

This site offers a unique opportunity for advanced manufacturers to locate in the heart of Hamilton County, Ohio. This fully redeveloped heritage manufacturing site offers all of the benefits of an urban manufacturing site:

- ample space for a build-to-suit
- proximity to major transportation corridors
- all the amenities critical to today's workforce through close proximity to the urban core.





#### **Regional Partners:**

- Amberley Village
- REDI Cincinnati
- HCDC
- JobsOhio
- Cincinnati USA Regional Chamber
- Foreign Trade Zones of Greater Cincinnati and Northern Kentucky
- Hamilton County, Ohio



The Cincinnati region is at the intersection of accessibility, approachability and action-orientation. Make lasting impact by joining our community of by dreamers, doers, innovators and makers.



# **BUILD-TO-SUIT**



## **GENERAL SITE INFORMATION**

Δ	റ	R	F	c
~	0	<u></u>	<u> </u>	-

56

ZONING

Industrial-A

#### JURISDICTION

Amberley Village - Hamilton County, Ohio

BUILD-TO-SUIT

Up to 700,000 SF

**GPS COORDINATES** 

39.199174, -84.450330

SITE DIMENSIONS

850' Wide x 2,775' Deep

MAXIMUM FACILITY HEIGHT RESTRICTIONS

35'

#### VARIANCES AVAILABLE FOR MAXIMUM HEIGHT RESTRICTIONS

Yes, variance procedures take approximately three months

#### SITE SETBACKS

Front - 100' Rear - 25'

Side - 25'

#### MAXIMUM ALLOWABLE SITE COVERAGE FOR BUILDING

50%

TERRAIN

Flat (39 acres); Gently Rolling (17 acres)

SLOPE OF THE SITE .02; graded to drain

# SITE UTILITIES

#### ELECTRIC

Provider - Duke Energy Capacity at property line - 4 MVA

#### WATER

Provider - Greater Cincinnati Water Works Size of line (inches) at property line - 8 Total capacity of the system serving the site - 2.17 mgd

#### SEWER

Provider - Cincinnati Metropolitan Sewer District

Sewer Line Size - 21 Inches

Excess Sewer Capacity at Site - 100,000 GPD

### NATURAL GAS

Provider - Duke Energy Size of line (inches) at property line - 6 Pressure available - 5 psig Capacity available on main - 100 MCFH

#### TELECOM

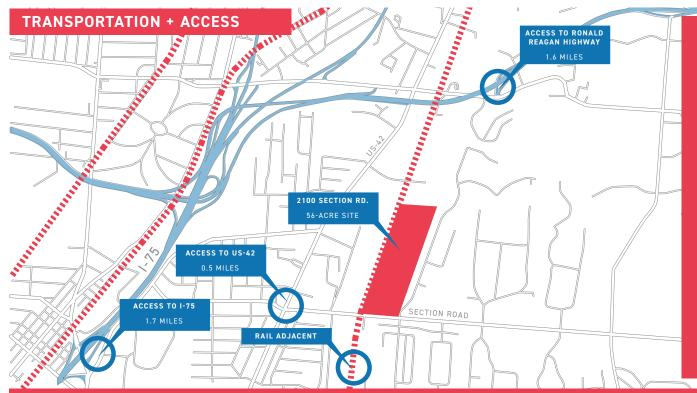
Provider - Cincinnati Bell Telephone

#### **ON-SITE DETENTION**

Established and operational

#### FLOODPLAIN STATUS

Site successfully raised out of floodplain in accordance with FEMA



# RAIL

#### RAIL ADJACENT

#### PROVIDER

Indiana & Ohio Railway (IORY) (Genesee & Wyoming)

#### EXISTING RAIL SPUR TO THE SITE

Future rail spur available, up to 500 feet

#### NUMBER OF TRAINS PER WEEK

5 currently; daily service possible if business warrants

# DISTANCE TO NEAREST RAIL STORAGE YARD

2.5 Miles

RAIL CARRIER DAYS OF SERVICE PER YEAR

#### 260 currently

# ROADS

#### ACCESS VIA SECTION ROAD

#### TRUCK RESTRICTIONS

80,000 lbs (40T) without a special ODOT permit

#### DISTANCE TO MAJOR 4-LANE HIGHWAY AND/OR INTERSTATE

Interstate-75 = 1.7 Miles Interstate-71 = 3.3 Miles State Route 42 = 0.5 miles Ronald Reagan Highway = 1.6 miles

#### Norwood Lateral = 2.7 miles

### NEAREST DEEPWATER PORT

Port of Toledo

Location - Toledo, Ohio, approximately 190 miles from the site

# **CINCINNATI MSA**



15 County Region

Ohio Kentucky Indiana

# POPULATION: 2,265,051

# WORKFORCE: 1,169,224

## AIR

#### NEAREST INTERNATIONAL AIRPORT

Greater Cincinnati / Northern Kentucky International Airport (CVG) in Hebron Kentucky; approximately 22.5 miles from site

#### NEAREST GENERAL AVIATION AIRPORT

Lunken Airport (LUK); approximately 9.0 miles from the site; 3 runways with the longest being 6,100 feet

## **DEEPWATER PORT**

#### CINCINNATI CENTERPOINT INDUSTRIAL SITE

## DEMOGRAPHICS

**GREATER CINCINNATI** 

POPULATION 2,265,051 TOTAL HOUSEHOLDS 916,246 MEDIAN HOUSEHOLD INCOME \$70,308

# WORKFORCE

**GREATER CINCINNATI** 

## LABOR FORCE - CINCINNATI METRO

Over 1.1 Million


#### MANUFACTURING WORKFORCE

14% of Cincinnati's Workforce is employed in manufacturing, U.S. Average is 10%

Cincinnati has a high location quotient in industrial engineers, machinists and tool/die makers

#### WORKFORCE DEVELOPMENT

Over 194,000 students graduate annually within a 200-mile radius

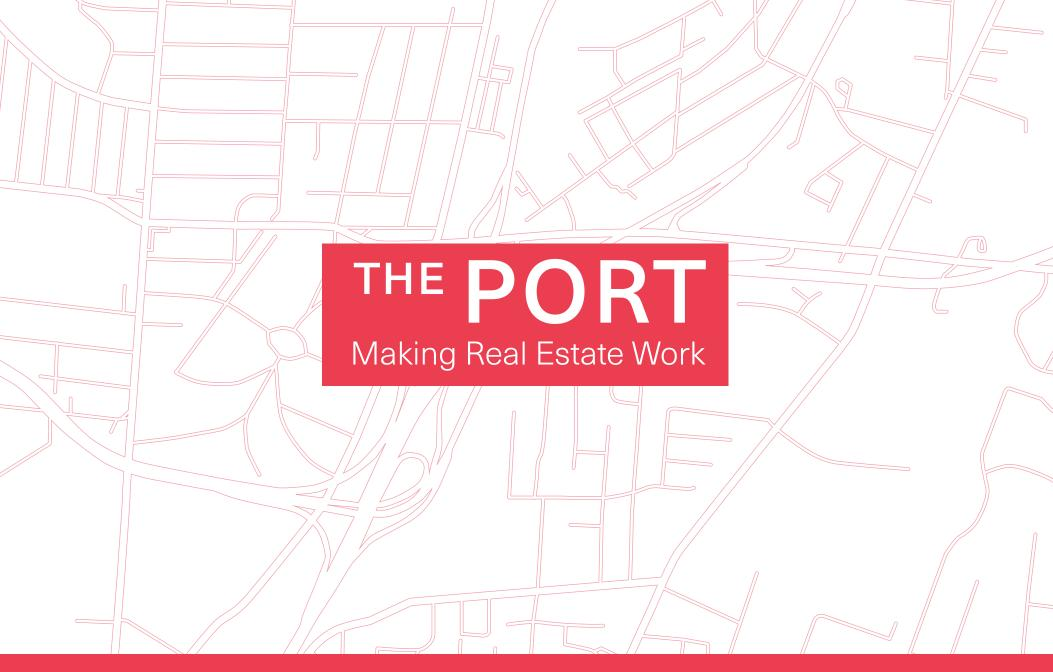












MELISSA JOHNSON Senior Vice President of Industrial Development 3 East Fourth Street, Suite 300 | Cincinnati, Ohio 45202 513.621.3000 MJohnson@CincinnatiPort.org www.CincinnatiPort.org